

SummaCut Series[™] S Class 2 Series[™]

World renowned vinyl and contour cutters



SUPERIOR VINYL AND **CONTOUR CUTTERS**



The Summa S Class 2 cutter has a processor, which is seven times more powerful than its predecessor.

A vibrant color touchscreen, a network port, fast and reliable USB connection and an even faster OPOS sensor make the S Class 2 cutter prepared for many years to come.

Equipped with a new trim and sheet cut functionality, the cutter is now more than ever the perfect companion for large format printers.





Drag or Tangential Knife Drag or Tangential Knife





Drag or Tangential Knife



Drag or Tangential Knife

ADVANCED CUTTER FOR HIGH-VOLUME VINYL AND DIGITAL PRINT SHOPS

Signmaking has evolved, which means, you need equipment that is both flexible and durable. Summa S Class 2 cutters are built on a foundation of rock-solid reliability and offer features to handle virtually any material you feed them with.

Like the finely-tuned suspension in a sports car, our precision tracking lets us put more power under the hood to improve your performance. The S Class 2 cutter features a dual servomotor design that cuts amazingly fast, and Summa tracking lets you do it with complete confidence.

From cutting vinyl to accurate, digital die-cutting to plotting on paper and beyond, the Summa S Class 2 cutter is a do-it-all cutter with the strength to do the job day in and day out.

The accuracy of our European-crafted cutters is precisely what makes them so durable. Not only do you receive amazing reliability, you also get the confidence of knowing your expensive films and valuable vinyl prints will be cut precisely, each and every time.

FEATURES & TECHNICAL SPECIFICATIONS

- 1 The Summa S Class 2 cutter is unquestionably the world's most advanced cutter. With its **exclusive touch-control panel**, it is also, by far, the easiest to use.
- **2 OPOS X contour cutting alignment** delivers OPOS unparalleled accuracy and automation, even on laminated images.
- **3** The cutting head includes an **automatic cut-off knife**, which can optionally be set as to slice your media at the end of each job.
- 4 The Summa S Class 2 cutter is standardly equipped with an **Ethernet port** for fast and reliable connection to a network and a USB stick can be used to store jobs for later use.

Eight built-in and quickly accessible user configurations make switching between different jobs and media fast and easy.









Legendary tracking



Quick accessible user configurations



FlexCut feature



Model	S2 75	S2 120	S2 140	S2 160	
Dimensions	141 x 68 x 111 cm	187 x 68 x 111 cm	202 x 68 x 111 cm	225 x 68 x 111 cm	
Media Width	6 to 84 cm	12 to 130 cm	17 to 145 cm	17 to 168 cm	
Cutting Area	74.2 cm x 50 m 'Oversized' mode allows a	120 cm x 50 m wider cutting area: +/- 7	135 cm x 50 m	158 cm x 50 m	
Alignment Type	Summa S Class 2 S / 51 and S 16011		• Up to 2 x 64 marks on • Y- Line compensation	o to 2 x 64 marks on the X-line Line compensation	
Tracking Performance	Within +/- 0.1 mm on plots: up to 12 m long on rolls up to 760 mm wide* up to 4 m long on rolls over 760 mm wide*				
Accuracy	0.2 % of movement or 0.25 mm, whichever is greater*				
Speed	Up to 141 cm/sec diagonal				
Acceleration	Up to 5.5 G diagonal				
Knife Pressure	Drag Knife: Up to 400 grams / Tangential Knife: Up to 600 grams				
Connectivity	USB; Ethernet				
Included Software	Cutter Control software; Winplot™ & MacSign™ Cut cutting software				
*					

^{*}For complete specifications, please visit www.summa.eu

PERFORMANCE VINYL AND CONTOUR CUTTERS



Since 1996, the SummaCut Series has evolved to become the world's most advanced performance-price leader. The new SummaCut Series is the product of decades of Summa's brilliant European engineering.

Numerous refinements have been made, such as the OPOS X technology, which is known from our most advanced S Class 2 cutting plotters. The OPOS X technology is now integrated into a newly designed drag knife cutting head.

The SummaCut Series is capable of reading registration marks for contour cutting on standard materials but also on reflective, holographic or mirroring materials, and on the many different types of laminates being used today.



VINYL CUTTERS THAT SET THE INDUSTRY STANDARD FOR PERFORMANCE AND VALUE

The SummaCut cutter features highly complex algorithms to compensate for any deformation of the print, using the world's most reliable sensor technology. This makes the SummaCut cutter a winning contour cutter for any sign or print shop.

Summa engineers know there is not a more important vinyl cutter feature than tracking. This is why every cutter we build starts with our exclusive and patented MicroSprocket™ qrit roller.

Milled from the finest materials in a unique process assuring each roller has an exacting diameter, we then specially coat each roller to eliminate the risk of wear and oxidation which could degrade tracking over time.

Quality craftsmanship is about more than low price. It is about value. With cutting performance that rivals other top-of-the-line cutters, it comes as no suprise that the affordably priced SummaCut D60 is one of the most popular vinyl cutters ever built.

FEATURES & TECHNICAL SPECIFICATIONS

- **1** The large, easy-to-use control panel allows you to quickly and easily change settings such as speed, pressure and plot mode in order to perform test cuts.
- **2** Our **high-speed cutting head** features the utmost accuracy for exceptionally reliable and effortless vinyl cutting.
- **3** Integrated media rollers and roll flanges load your vinyl straight and keep your media on track, even when cutting at top speed.
- **4 OPOS X contour cutting alignment** means you can die-cut valuable printed vinyl graphics with complete confidence and reliability.













Model	D60	D120	D140 (FX)	D160	
Dimensions	100 x 35 x 30 cm	160 x 68 x 112 cm	175 x 68 x 114.5 cm	198 x 68 x 114.5 cm	
Media Width	7 to 66 cm	12 to 126 cm	18 to 141 cm	18 to 164 cm	
Cutting Area**	60 cm x 50 m**	120 cm x 50 m	135 cm x 50 m**	157.5 cm x 50 m	
extended mode	63 cm	123 cm	138 cm	160.5 cm	
Alignment Type	• OPOS X		• Up to 2 x 64 marks on	the X-line	
	 Barcode Jobrecognit 	ion	 Y- Line compensation 		
Tracking	Within +/- 0.1 mm on plots: up to 8 m long on rolls up to 760 mm wide*				
Performance	up to 4 m long on rolls over 760 mm wide*				
Accuracy	0.2 % of movement or 0.25 mm, whichever is greater*				
Speed	Up to 113 cm/sec diagonal				
Acceleration	Up to 3 G diagonal				
	0 - 400 grams, in 5 gram increments				
Knife Pressure					
	USB	USB	USB	USB	
Knife Pressure Connectivity		USB Ethernet	USB Ethernet	USB Ethernet	

^{*}For complete specifications, please visit www.summa.eu

^{**} SummaCut FX series differ from the regular series, please see the next page for the SummaCut FX series specifications

FEATURES OF BOTH

THE S CLASS 2 & THE SUMMACUT SERIES

DRAG KNIFE TECHNOLOGY

Its simplicity has made Drag Knife (or swivel knife) technology the most commonly used.

An offset parameter defines the distance between the knife tip and the rotating center.

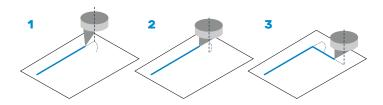
In order to know the position of the freely rotating knife inside the knife holder, a drag movement is made, assuming the knife tip will follow accordingly.

Summa cutters include enhanced methods to optimize this drag movement in order to obtain the best possible cutting quality.

DRAG MOVEMENT

- **1** The Drag Knife stops cutting right before entering a corner.
- 2 The eccentric blade is rotated by performing a drag movement to the desired angle, never leaving the media.
- **3** Once the drag-movement is completed, the corner cutting continues.





DUAL HEAD

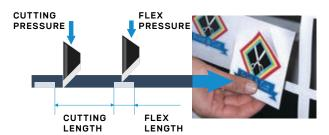
As an option, the S Class 2 T Series and the SummaCut Series can be equipped with a cutting head with dual functionality. This special Dual Head features an extra pen adaptor, instead of the OPOS sensor, allowing you to work alternately with each tool.

The perfect solution for drawing and cutting patterns in one easy step!



CUTTING THROUGH WITH FLEXCUT

Summa's FlexCut feature enables you to cut simple designs completely through the material.



Alternately, one length is cut completely through the material, and one length is cut halfway through.

This way a kind of tear-off line is created, ensuring the material keeps a certain rigidity during transportation through the Summa cutter, while remaining easy to remove from the design afterwards.

MATERIAL TRANSPORT

Tracking is the ability to transport the media through the machine in a repetitive way. This ability makes sure that one single job is cut within specifications, covering the complete guaranteed tracking length. Nevertheless, also longer jobs are accepted by the cutter.

The guaranteed tracking length also indicates the possibility of doing multiple jobs sequentially, exceeding the guaranteed tracking length several times without the need of reloading the media.



INTERNAL INTELLIGENCE

Summa cutters are loaded with intelligent routines, optimizing the cutting data.

All Summa cutters use an advanced vector look-ahead technology that cuts complex images and lettering with improved efficiency. OptiCut

The benefits are extensive. The cutting time is reduced considerably, curves are smoother, and the motors are less loaded, which increases the lifetime of the plotter.

Other intelligent features include:

OverCut

OverCut extends the vector at the beginning and at the end of a curve. This ensures the design is cut through completely. Without the OverCut function, the cut line may not be completely closed, causing difficulties when weeding.

OptiCut, a function specially developed for drag knife cutters, simulates tangential cutting. Due to performance of complex movements, the OptiCut feature compensates for changes in the blade offset, caused by wear and tear. The OptiCut feature makes sure the knife is orientated correctly. This revolutionary technology gives you optimal quality during your blade's lifetime.



OverCut

without / with OptiCut

5 mm character

CONTOUR CUTTING WITH OPOS

The automated contour alignment system OPOS stands for Optical Positioning System. The OPOS X sensor technology senses marks on a wide range of materials. Some of its features include a fully-automated workflow using **OPOS barcodes**, enabling you to contour cut multiple jobs without intervention.

Another feature automates the contour cutting of multiple sheets with repeating graphics. During this workflow, the OPOS sensor will start to look for marks, immediately after a new sheet is loaded.



MULTIPLE STRENGTHS

Without OPOS

One of the strengths of OPOS is the unique ability to register multiple marks: a minimum of 4 and a maximum of 128 marks along a job and an OPOS XY-line in front of the job. The OPOS XY-line makes it possible to compensate deformations along the width of the machine as well.



With OPOS

This combination allows our system to contour cut large jobs more accurately.



SUMMARY		SummaCut FX Series	SummaCut Series	S Class 2 D series	S Class 2 T series	OPOS CAM series
Desc	ription	Reliable, No-Nonsense <u>Contour</u> & Vinyl Cutter	Reliable, Efficient, No-Nonsense Vinyl & Contour Cutter	Maximum Performance, Reliable, Efficient, Vinyl & Contour Cutter	Maximum Possibilities, Versatile, Flexible, Vinyl & Contour Cutter	Maximum Possibilities, Versatile, Flexible, Vinyl & Contour Cutter
	60	-	66 cm	-	-	-
	75	-	-	84 cm	84 cm	84 cm
Maximum Media Width	120	-	127 cm	130 cm	130 cm	-
	140	142 cm	142 cm	145 cm	145 cm	-
	160	-	164 cm	168 cm	168 cm	168 cm
Cutting Tech	nology	Drag Knife	Drag Knife	Drag Knife	True Tangential Knife	True Tangential Knife
Opos X (Contour	Cutting)	✓	✓	✓	✓	✓
Opos CAM (C	amera)	-	-	-	-	✓
Barcode S	upport	✓	✓	✓	✓	✓
FlexCut (Cutting 1	Γhrough)	✓	✓	✓	✓	✓
F	Roll-up	-	-	Optional	Optional	Optional
V	elocity	**	***	****	****	****
F Working	lexible g Sizes	-	✓	✓	✓	✓

FEATURES SPECIFICALLY FOR THE S CLASS 2 SERIES



TANGENTIAL KNIFE TECHNOLOGY

Tangential cutting technology guarantees a superior performance compared to commonly used swivel knife techniques. The direction of the Tangential Knife is electronically controlled, enabling the T Series to cut very precisely and with very high pressures. The perfect cut ensures easy weeding, saving you valuable time. The patented nose piece prevents small pieces from being pushed out of the vinyl while cutting.

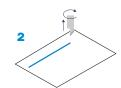
With up to 600 grams of cutting force, the Summa S Class 2 cutter powers through heavy sandblast, paint mask and reflective materials with incredible ease, speed and accuracy.

With a T model, you know you can do the job!

TANGENTIAL MOVEMENT

- 1 The Tangential Knife stops cutting right before a corner.
- 2 A motor lifts and re-orients the blade.
- **3** Once the blade has reached the desired angle, it is lowered and continues to cut the corner.







G-PERFORMANCE MODE

This mode is especially designed to enhance the speed / performance of digital finishing operations on the S2 roll cutters up to **40%**. The advantages include faster cutting speeds on wider substrates and faster reading of the registration marks. Especially within large industrial environments, this G-performance mode will prove its worth and give your overall workflow a serious boost.

Unlock your boost extension at www.summa.eu/g-performance!

MEDIA OPTIONS

A servo-powered roll-up system (1)

(S2 140 & S2 160)

After a job is finished, the system will roll up the artwork neatly and prepare the machine for the next unattended job. The integrated paneling feature splits long-length runs into shorter consecutive jobs.

The S Class 2 can therefore cut complete rolls unattended and deliver the output nicely rolled-up.

A solid, most effective media rack (2)

(S2 140 & S2 160)

Note: The roll-up system and the media rack cannot be combined.

Extra pinchrollers (3)

(S Class 2 Series & SummaCut Series) Extra pinchrollers can be installed when required.









OPOS CAMERA

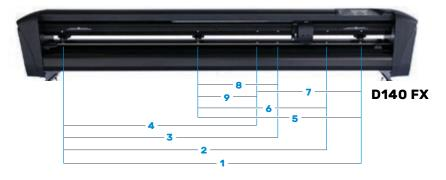
With OPOS CAM, Summa delivers yet another amazing innovation with the printing industry's first camera recognition alignment solution for friction-driven vinyl drum cutters.

Summa customers in volume-driven workflow environments will now be able to excel against the competition with extremely fast precision and accurate cutting of short or long run contour cutting jobs.

OPOS CAM is a factory upgrade option now available on all new Summa S Class 2 S75T and S160T vinyl cutting plotters.



FEATURES SPECIFICALLY FOR THE **SUMMACUT** SERIES



SUMMACUT FX SERIES

Price Breaker

Benefit from all the features of the SummaCut Series at an affordable price.

With pinch roller positions handling most common sizes and an extended cutting mode, the SummaCut FX Series is optimized for most common media sizes.

	1 1324 mm	2 1174 mm	3 954 mm	
D140 FX Working Area	4 864 mm	5 720 mm	6 570 mm	
	7 454 mm	8 350 mm	9 260 mm	
D140 FX	1 1372 mm	2 1220 mm	3 1000 mm	
Target Media	4 914 mm	5 762 mm	6 610 mm	
Width	7 500 mm	8 406 mm	9 297 mm	

MEDIA BASKET

(OPTIONAL D60 & D140FX)

As the media advances, the output will be neatly collected in a textile basket, optional on D60 and D140FX models, preventing dust and debris from collecting onto the media. This eliminates the problem of media coming in contact with dirty floors, which could contaminate work surfaces and result in particles being trapped between the vinyl and substrate. The basket also neatly organizes vinyl and other media when processing multiple jobs.

For the S Class 2 Series and SummaCut D120-D140-D160, the media basket is always standard included.



OPTIONAL STANDS FOR SUMMACUT D60

- 1 Sturdy Metal Stand on 4 roller casters (#399-050)
- 2 Sturdy Metal Stand with fabric basket on 4 roller casters (#399-075)

TWO BEATS ONE

the cutter operator.

UNIQUE BENEFITS OF SUMMA'S DEDICATED CUTTING EQUIPMENT

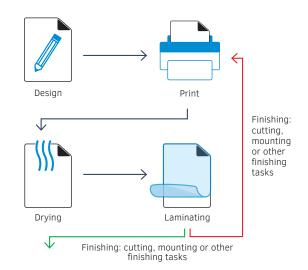
- Cutters can do things no printer-cutter is designed to do. That is especially true with Summa cutters. Not only do they perform the simple kiss-cutting, needed to contour cut labels and graphics, but they can also **cut completely through** the backing in order to eliminate the need to manually cut individual labels.

 Or the user can kiss-cut and cut a separate path that goes through the backing in a **single operation** to create sheets of labels or large contour cut graphics that do not need to be sectioned manually by
- Alignment systems Summa OPOS X can handle up to 128 marks.
- Manual tasks are eliminated, which improves operator productivity and reduces job costs.
- Professional-grade cutters are far more capable than the light-duty cutting heads on inkjet printer-cutters, and they have **more cutting force** (grams of down force).
- Summa cutters can handle **very rigid materials**, such as Lexan over-laminate, floor graphic kits and other thick and semi-rigid laminates. But that is merely one aspect of what separates a dedicated cutter from a printer with a cutting head.
- Material tracking in cutters is designed for back-andforth travel on a sheet of labels. It might go back and
 forth as many as 50 times. Summa cutters have heavyduty motors, which can handle the weight of large,
 laminated prints. Moreover, they cut with much greater
 consistency, assuring that every label is cut precisely
 and weeded easily.
- Many print shops evolved from screen printing and still do both printing and cutting. Summa cutters are **optimized** for all types of printing and add value throughout the organization.
- Cutting involves more than just printed vinyl. Vinyl graphics and lettering are also commonly produced by shops of all sizes. It makes no sense whatsoever to schedule production of cut vinyl in print production.
- You are far better-served with a vinyl cutter that can do all cutting, whether contour cutting or cut vinyl lettering.

DISADVANTAGES OF A HYBRID PRINTER & CUTTER

- Sending jobs back into print production to perform cutting tasks would **delay** other printing and would significantly limit the capacity of the printer.
- Alignment systems are limited to a 4-point method.
 Therefore alignment systems and built in print-and-cut units are slow, inaccurate and limited in use with different materials and laminates.
- The light-duty cutting heads on inkjet printer-cutters have less cutting force (grams of down force) and are far less uncapable when compared to the professional-grade cutters.
- The **cutting speed** of integrated printer-cutters is much lower than the one on Summa cutters, which will **reduce** the printing **capacity** even more.
- With modern print techniques, a great deal of **heat** is used, **deforming** the printed material significantly.
- Cutting after printing without reloading and aligning generates significant shift between the print and the cut line. Long jobs will **fail** completely.

Workflow





CONSUMABLES & SOFTWARE

SUMMACUT & S CLASS 2 D SERIES



S CLASS 2 T SERIES



GENERAL



391-386 Cutting Strip (1 Pc) Models: 500 > 760 391-886 Cutting Strip (1 Pc) Models: 1000 > 1300 & S2 75 & S2 120 400-565 **Cutting Strip** (1 Pc) Models: 1400 > 1600 & S2 140 & S2 160 391-598 **Pouncing Strip**



391-290 **Cut-Off Knife** Without trackbase



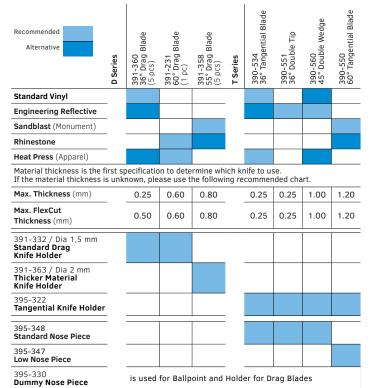
391-146 Replacement Blades (10 Pack)



391-510 Core Holders (2 Pc)

Cutter knife guidelines

When you choose a knife to cut your material, always use the lowest degree knife (shallowest angle), assuming the thickness of the material did not exceed the maximum listed for that knife.



WINPLOT™ & MACSIGN™ CUT

WinPlot

WinPlot is a cutting software utility for the Microsoft Windows operating systems, which is delivered free of charge with every new Summa cutter.

Compatibility: WinPlot supports all Summa cutting devices, including SummaCut and S Class 2. Supported communication ports: USB, serial (RS 232), ethernet, centronics parallel and any printer port installed on your operating system which enables networked printing. Input: Includes plug-ins for CorelDRAW and Illustrator and imports simplified .eps, .ai and .pdf files from other applications. Edit: Allows scaling, mirroring and rotating of the design or parts of the design.

Output: / Nesting with support of multiple copies: WinPlot automatically rotates and positions different designs as well as multiple copies in order to optimize the use of material. / Paneling: Jobs larger than the media width will be split in panels. / Integration of OPOS: Using Summa's Optical Positioning System has never been easier. / Weeding Box: Automatically generates weeding boxes around cut images. / Cutting by color

MacSign Cut

MacSign Cut is a "bridge" application that imports artwork saved by popular desktop publishing applications (e.g., Illustrator, Freehand, Canvas, CorelDRAW, and so on) and sends them to Summa vinyl cutters. Imported artwork is displayed on the worksheet before processing and can be resized, positioned, mirrored, turned, distorted, duplicated, etc. The tiling feature separates a design into two or more pieces, with user-specified overlaps, and allows you to cut designs larger than the cutter width.

After a 30-day trial, free registration is required. MacSign Cut is included with every Summa cutter. Compatible with: Mac OS X (10.5







SummaCut Series S Class 2 Series

World renowned vinyl and contour cutters









Summa nv Rochesterlaan 6 8470 Gistel Belgium

www.summa.eu

Copyright 2018© Summa nv

Marketing Communications. Summa nv believes that all illustrations and specifications contained in this catalogue are correct at the time of publication. Summa nv reserves the right to make changes at any time, without notice.

RevEN1805 / All rights reserved